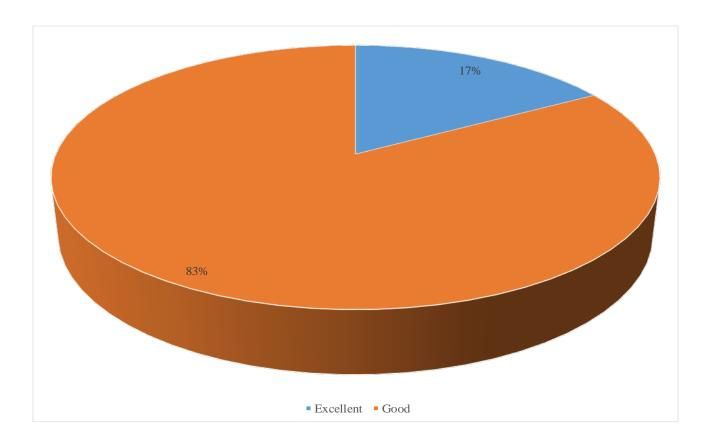
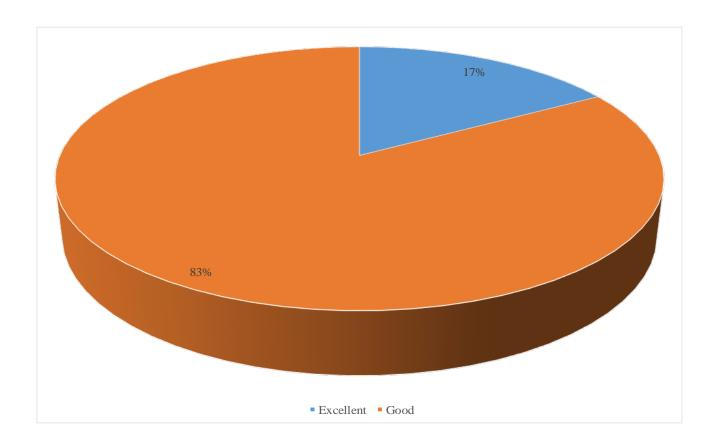
Questionnaire results of QM-2017 (MBA-5)

There are results of anonymous questionnaire after the course «Quantitative methods», in which 6 persons took part (86% of all students).

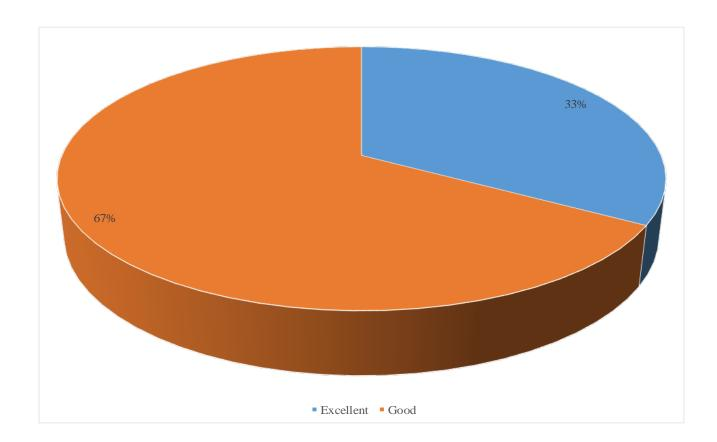
| Evaluate the course in general | Number of answers | Percent |
|---------------------------------------|-------------------|---------|
| Excellent | 1 | 16.67% |
| Good | 5 | 83.33% |



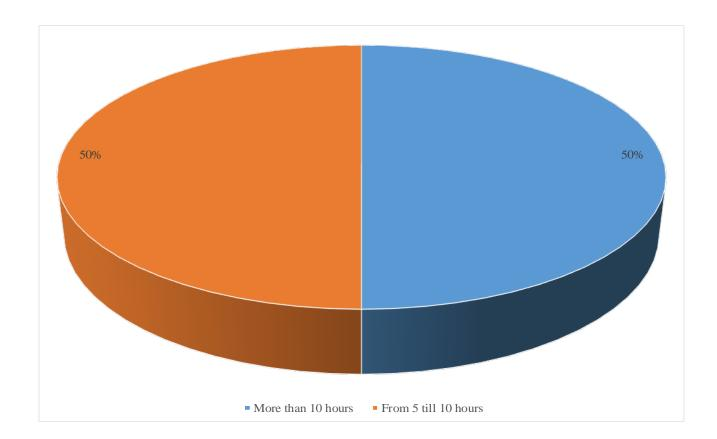
| Evaluate the lectures of the course | Number of answers | Percent |
|-------------------------------------|-------------------|---------|
| Excellent | 1 | 16.67% |
| Good | 5 | 83.33% |



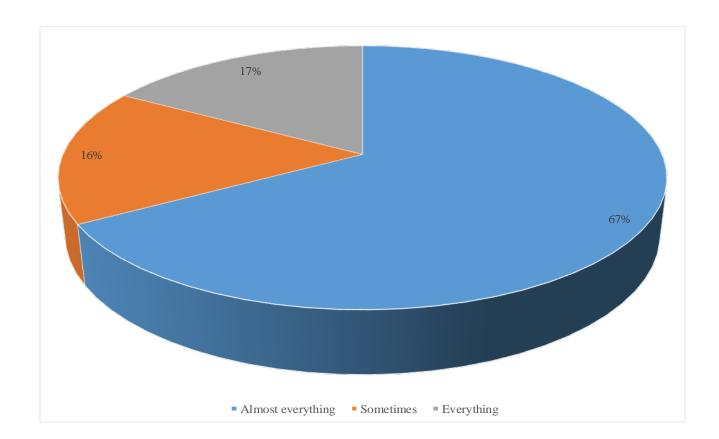
| Evaluate the seminars of the course | Number of answers | Percent |
|--|-------------------|---------|
| Excellent | 2 | 33.33% |
| Good | 4 | 66.67% |



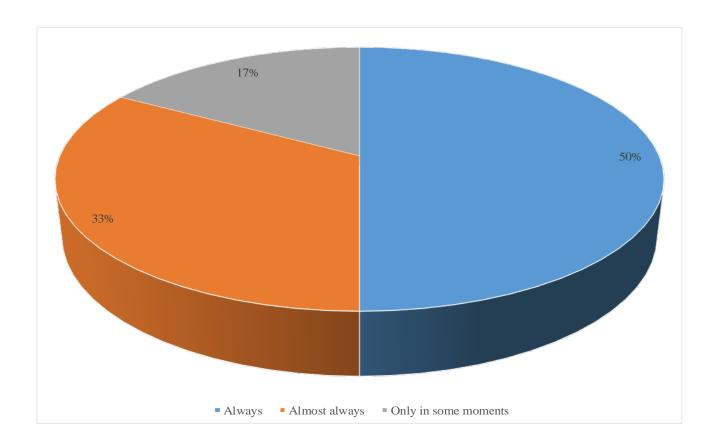
| How long did it take you the fulfilling of the homework? | Number of answers | Percent |
|--|-------------------|---------|
| More than 10 hours | 3 | 50.00% |
| From 5 till 10 hours | 3 | 50.00% |



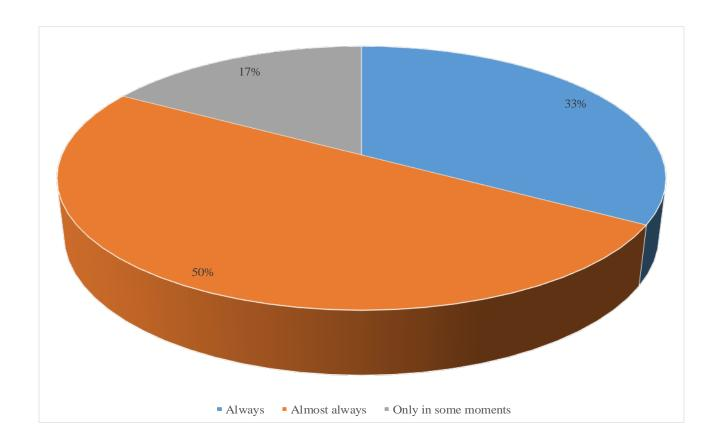
| Did you understand the lecturer? | Number of answers | Percent |
|----------------------------------|-------------------|---------|
| Almost everything | 4 | 66.67% |
| Sometimes | 1 | 16.67% |
| Everything | 1 | 16.67% |



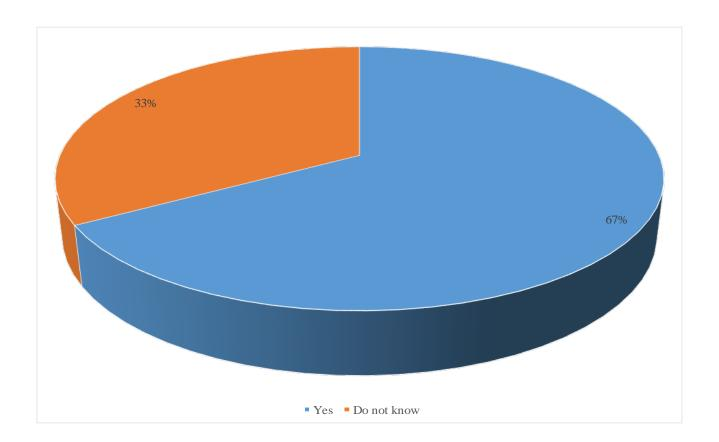
| Did you have the possibility to receive the consultations from the lecturer? | Number of answers | Percent |
|--|-------------------|---------|
| Always | 3 | 50.00% |
| Almost always | 2 | 33.33% |
| Only in some moments | 1 | 16.67% |



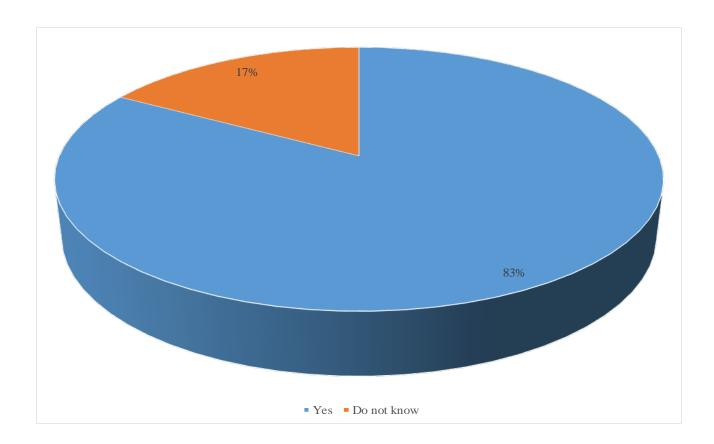
| Did you have sufficient information about the course, including materials of lectures, seminars, etc.? | Number of answers | Percent |
|--|-------------------|---------|
| Always | 2 | 33.33% |
| Almost always | 3 | 50.00% |
| Only in some moments | 1 | 16.67% |



| Do you recommend the course to your friends? | Number of answers | Percent |
|--|-------------------|---------|
| Yes | 4 | 66.67% |
| Do not know | 2 | 33.33% |



| Are you satisfied with your participation on the course? | Number of answers | Percent |
|--|-------------------|---------|
| Yes | 5 | 83.33% |
| Do not know | 1 | 16.67% |



| Evaluate the necessity of electronic journal of the course. | Number of answers | Percent |
|---|-------------------|---------|
| It's necessary and useful | 4 | 66.67% |
| It's unnecessary, but useful | 2 | 33.33% |

